PRODUCT MONOGRAPH

INCLUDING PATIENT MEDICATION INFORMATION

PrTHEO ER

Theophylline Sustained-Release Tablets

Tablets, 400 mg and 600 mg, Oral

House Standard

BRONCODILATOR

AA Pharma Inc. 1165 Creditstone Road, Unit #1 Vaughan, Ontario L4K 4N7 Date of Revision: September 28, 2021

Submission Control No.: 255971

RECENT MAJOR LABEL CHANGES

Not applicable.

TAE	BLE OF CONTENTS	
RE	CENT MAJOR LABEL CHANGES	2
ТА	BLE OF CONTENTS	2
PA	RT I: HEALTH PROFESSIONAL INFORMATION	4
1.	INDICATIONS	4
	1.1. Pediatrics 1.2. Geriatrics	
2.	CONTRAINDICATIONS	
4 [DOSAGE AND ADMINISTRATION 4.1 Dosing Considerations	
	4.1 Dosing Considerations	
	4.5 Missed Dose	
5	OVERDOSAGE	6
6.	DOSAGE FORMS, STRENGTHS, COMPOSITION AND PACKAGING	8
7	WARNINGS AND PRECAUTIONS	8
1	7.1 Special Populations	
	7.1.1 Pregnant Women	
	7.1.2 Breast-feeding7.1.3 Pediatrics	
	7.1.4 Geriatrics	
8	ADVERSE REACTIONS	10
	8.1 Adverse Reaction Overview	10
9	DRUG INTERACTIONS	
•	9.4 Drug-Drug Interactions	
	9.5 Drug-Food Interactions	
	9.7 Drug-Laboratory Test Interactions	13
10	ACTION AND CLINICAL PHARMACOLOGY	14
	10.1 Mechanism of Action	
	10.2 Pharmacodynamics10.3 Pharmacokinetics	
11	STORAGE, STABILITY AND DISPOSAL	18
РА	RT II: SCIENTIFIC INFORMATION	19
13	PHARMACEUTICAL INFORMATION	19

14	CLINICAL TRIALS	19
	14.1 Trial Design and Study Demographics 14.2 Study Results 14.3 Comparative Bioavailability Studies	20
16	NON-CLINICAL TOXICOLOGY	25
17	SUPPORTING PRODUCT MONOGRAPHS	26
PA	TIENT MEDICATION INFORMATION	27

PART I: HEALTH PROFESSIONAL INFORMATION

1. INDICATIONS

THEO ER (theophylline sustained release tablets) is indicated for:

Symptomatic treatment of reversible bronchoconstriction associated with asthma, emphysema, chronic bronchitis and related bronchospastic disorders in patients 12 years and older.

1.1. Pediatrics

Pediatrics (<12 years of age): THEO ER is not recommended for use in children under 12 years of age.

1.2. Geriatrics

Geriatrics (>65 years of age): Dose Reduction may be required in elderly patients (see DOSAGE AND ADMINISTRATION and WARNINGS AND PRECAUTIONS)

2. CONTRAINDICATIONS

THEO ER is contraindicated in patients who are hypersensitive to this drug or to any ingredient in the formulation, including any non-medicinal ingredient, or component of the container. For a complete listing, see Dosage Forms, Strengths, Composition and Packaging. THEO ER (theophylline sustained release tablets) should not be administered in patients with:

- hypersensitivity to theophylline, xanthines derivative, or the excipients used in these drug products, or component of the container.
- coronary artery disease (where cardiac stimulation might prove harmful)
- peptic ulcers
- concomitant use with ephedrine in children

4 DOSAGE AND ADMINISTRATION

4.1 Dosing Considerations

Monitoring of plasma theophylline concentrations may be required when:

- higher doses are prescribed
- patients have co-morbidities resulting in impaired clearance (see WARNINGS AND PRECAUTIONS, Patients with Special Diseases and Conditions)
- theophylline is co-administered with medication that reduces theophylline clearance (see DRUG INTERACTIONS)

Elderly patients are at a greater risk of experiencing serious toxic effects from theophylline than younger patients. Careful attention to dose reduction and monitoring of serum theophylline concentrations are required in elderly patients due to pharmacokinetic and pharmacodynamic changes associated with aging, including the potential for decreased theophylline clearance.

THEO ER is not recommended for use in patients under 12 years of age.

4.2 Recommended Dose and Dosage Adjustment

Administration and dosing of theophylline should be individualized in respect of the patient's

clinical response and serum theophylline levels. There is considerable patient-to-patient variation in the daily theophylline dose required to achieve therapeutic and safe levels. Ideally, all patients should have serum or plasma theophylline levels measured which would enable doses and dosing regimens to be tailored in order to maintain therapeutic levels, ensure optimal clinical response and avoid toxicity. Therapeutic serum levels are generally considered to be between 5 and 15 mcg/mL (27.5 and 82.5 mcmol/L). Theophylline distributes poorly into body fat, therefore, mg/kg doses should be calculated on the basis of lean body mass (ideal body weight). A serum level of 5 mcg/mL (27.5 mcmol/L) represents the lower level of clinical effectiveness. Whereas the serum level of 20 mcg/mL (110 mcmol/L) is an important reference point in terms of toxicity (see WARNINGS AND PRECAUTIONS).

Initial Adult Dose: For patients not currently receiving oral theophylline, the recommended initial dose is 400-600 mg once daily.

In patients currently controlled on oral theophylline, THEO ER (theophylline sustained release tablets) therapy should start at the same daily theophylline dosage (mg for mg basis), provided by the previous formulation. For example, a patient receiving 400 mg twice daily (800 mg daily dosage), would be given two 400 mg THEO ER tablets once daily. A minimum of 12 hours should elapse between a patient's last dose of the previous oral theophylline formulation and the first dose of THEO ER.

It is recommended that once-daily THEO ER be taken in the evening. Studies have demonstrated that while the bioavailability and the pharmacokinetics of theophylline tablets were not significantly different between morning and evening dosing, a better clinical response was obtained with evening dosing. Subsequent studies indicate that the clinical advantages of evening dosing are likely a result of the maximum theophylline levels occurring in the early morning hours, a time of greatest bronchoconstriction and symptoms for many asthmatics.

It is advisable that theophylline tablets be taken <u>with</u> food, or within 1-2 hours of mealtime, as studies have suggested that absorption may be incomplete if taken under conditions of prolonged fasting. Overall, therefore, it is recommended that most patients should take oncedaily THEO ER with, or shortly following, the evening meal.

Dose Titration: Dosage adjustments should be based on the patient's clinical response and/or serum theophylline levels, with increases of ½ tablet per day at 3 to 4 day intervals. Individual requirements vary considerably, therefore, the physician should be prepared to adjust each patient's dose. Do not attempt to maintain any dosage that is poorly tolerated.

It is not possible to ensure interchangeability between different sustained release theophylline products. Once titrated to an effective dose, patients should not be changed from theophylline product to another sustained release xanthine preparation without re-titration and careful clinical monitoring.

THEO ER tablets must be swallowed whole and should not be broken, chewed, dissolved or crushed as this may lead to a rapid release of theophylline with the potential for toxicity. Tablets may be halved.

4.5 Missed Dose

Monitoring serum theophylline levels is important, especially during initiation of therapy and dosage adjustment. For serum levels to be most useful, it is important that the patient not have missed or added any doses during the previous 3 days and that the dose intervals remained

relatively constant. At steady-state, theophylline sustained release tablets produce peak theophylline levels between 8 and 12 hours post-dose, and trough levels almost always occur at the time of dosing. During once-daily dosing, the mean fluctuation between peak and trough theophylline levels is 130% (See ACTION AND CLINICAL PHARMACOLOGY for further information on the time of peak theophylline levels, and the relationship between a single level obtained 12 hours post-dose and the actual peak level).

The generally accepted optimal therapeutic range is 5 to 15 mcg/mL (27.5 and 82.5 mcmol/L), although some patients obtain a very good bronchodilator effect from serum levels less than 10 mcg/mL (55 mcmol/L). In cases where it is not possible to monitor theophylline levels, patients should be closely observed for signs of toxicity and dosages greater than 13 mg/kg/day (or 900 mg/day, whichever is less) should not be given.

5 OVERDOSAGE

For management of a suspected drug overdose, contact your regional poison control centre immediately.

Overdoses of theophylline may cause serious side effects such as tachycardia, arrhythmias, seizures, vascular collapse and even death. These may occur without warning and may not be preceded by less severe side effects such as nausea or restlessness.

Symptoms of Acute Theophylline Toxicity

Theophylline has a low therapeutic index. Theophylline toxicity is most likely to occur when serum concentrations exceed 20 mcg/mL (110 mcmol/L) and becomes progressively more severe at higher serum concentrations.

Alimentary symptoms:	Nausea, vomiting, abdominal pain and hematemesis
Cardiovascular symptoms:	Sinus tachycardia, ventricular arrthymias and hypotension
Metabolic symptoms:	Hyperglycemia, hypokalemia, acid/base disturbance and rhabdomyolysis
Neurological symptoms:	Restlessness, convulsion, seizure and coma in severe cases

Treat symptoms on appearance, which may include hypokalemia, supraventricular and ventricular arrhythmias, convulsions and seizures. Sustained release tablets may release medication for hours, facilitated by formation of tablet aggregates, or bezoars, in the stomach. Insomnia, restlessness, mild excitement or irritability and rapid pulse are the early symptoms, which may progress to mild delirium. Sensory disturbances such as tinnitus or flashes of light are common. Anorexia, nausea and vomiting are also frequently early observations of theophylline overdosage.

Fever, diuresis, dehydration and extreme thirst, acid/base disturbances, rhabdomyolysis, sinus tachycardia and ventricular arrhythmias may be seen. Severe overdosage results in bloody, syrup-like "coffee-ground" vomitus, tremors, tonic extensor spasm interrupted by clonic convulsions, extrasystoles, quickened respiration, stupor and finally coma.

Cardiovascular disorders and respiratory collapse, leading to shock, cyanosis and death follow gross overdosages.

Treatment of Acute Theophylline Toxicity

A. Monitoring serum theophylline levels:

It is important to note that, following the intake of THEO ER, the peak theophylline levels may not occur until eight to twelve hours post ingestion. Moreover, patients ingesting overdoses of sustained release theophylline formulations may also have, after the initial rise in the blood theophylline, a secondary increase in theophylline levels (one report on lethal self-poisoning has attributed this to compacted tablets in the gastrointestinal tract). Following initial treatment, longer careful clinical and laboratory monitoring, including electrocardiograms is advisable after the patient's stabilization.

B If a potential oral overdose is established and a seizure has not occurred:

- 1. Administration of oral activated charcoal has been found to reduce high theophylline serum concentrations. Multiple doses of activated charcoal should be also considered. Seizure prophylaxis may be indicated for certain patients.
- 2. Administration of a cathartic can be considered in addition to oral activated charcoal. Repeated doses of cathartic are not recommended due to possible adverse effects.
- 3. In severe poisoning or cases where gastric decontamination is not feasible, extracorporeal removal (i.e., hemodialysis, charcoal-column hemoperfusion) can be employed.

C If patient is having a seizure:

- 1. Establish an airway.
- 2. Administer oxygen.
- 3. Intravenous benzodiazepines are generally considered as first line therapy although some benzodiazepines may have reduced efficacy in theophylline overdose due to suspected pharmacodynamics interactions. Second line agents should be used if resistant, although phenytoin should be avoided.
- 4. Continue to provide full supportive care and monitoring.
- D. Post-seizure coma:
- 1. Maintain airway and oxygenation.
- 2. Consider the recommendations (B above, steps 1 to 3) to prevent absorption of the drug. Note that an unprotected airway is a contraindication to activated charcoal administration due to concerns of aspiration.
- 3. Continue to provide full supportive care and monitoring.

The human oral lethal dose estimated to be from 50 to 500 mg/kg. Children are more susceptible to the toxic effects of theophylline than adults.

The incidence of adverse reactions increases at serum concentrations over 15 mg/L (82.5 mcmol/L). Levels in excess of (20 mg/L) 110 mcmol/L are usually quite toxic in most patients, although a few patients can tolerate higher levels without significant side-effects. Tolerance to some of the toxic effects of theophylline is known to occur.

6. DOSAGE FORMS, STRENGTHS, COMPOSITION AND PACKAGING

Route of Administration	Dosage Form / Strength/Composition	Non-medicinal Ingredients
Oral	Tablets / 400 mg, 600 mg	Colloidal silicon dioxide, hydroxypropyl methylcellulose and magnesium stearate.

Table 1 – Dosage Forms, Strengths, Composition and Packaging

THEO ER formulated as sustained–release tablets contains anhydrous theophylline with no colour additives. THEO ER is available in 400 mg and 600 mg strengths in bottles of 100.

THEO ER 400 mg: White to off-white, round, flat-faced, bevelled-edge tablets. Engraved "THE" over score "400" on one side.

THEO ER 600 mg: White to off-white, capsule shaped, flat-faced, bevelled-edge tablets. Engraved "THE" over score "600" on one side.

7 WARNINGS AND PRECAUTIONS

General

In clinical situations where immediate bronchodilation is required, such as status asthmaticus, THEO ER is not appropriate.

Theophylline has a narrow therapeutic index, the margin of safety above therapeutic doses is small.

Whenever signs of intolerance to theophylline develop, the therapy should be reassessed.

Theophylline clearance can be affected by various disease states, the age of the patient, concomitant use of other medication and lifestyle habits.

A dosage schedule in the pediatric population has not been established. Use of THEO ER tablets in children under 12 years of age is not recommended.

There is a marked variation in serum levels achieved in different patients given the same dose of theophylline. Therefore, high serum levels may occur in some patients receiving doses considered to be conventional. The possibility of theophylline overdose should always be considered.

The variability in serum levels is primarily due to differences in the rate of metabolism. Therefore, it is advisable to individualize the dosage regimen. Ideally, all patients should have serum theophylline levels measured which would enable doses and dosing regimens to be tailored for each patient in order to maintain therapeutic levels, ensure optimal clinical response and avoid toxicity. The incidence of adverse reactions increases at theophylline levels greater than 15 mcg/mL (82.5 mcmol/L) and levels above 20 mcg/mL (110 mcmol/L) are usually quite toxic in most adults.

Although theophylline tablets have pharmacokinetic properties similar to other sustained release theophylline formulations, it is not possible to ensure interchangeability between

different formulations. Careful clinical monitoring is required when changing from one formulation to another. The equivalent content of anhydrous theophylline is the active ingredient that determines the blood concentration and clinical response. If a change in theophylline product is made and it involves a change in anhydrous theophylline equivalence, the dose should be adjusted accordingly.

Use with caution in patients with severe cardiac disease, severe hypoxemia, hypertension, hyperthyroidism, acute myocardial injury, cor pulmonale, congestive heart failure, liver disease, porphyria, in elderly males with pre-existing partial urinary tract obstruction, such as prostatic enlargement, due to risk of urinary retention.

Patients with Special Diseases and Conditions

Due to potential decreased theophylline clearance, which may result in increased serum levels and significant adverse drug reactions in patients, dose reduction and monitoring of serum theophylline concentrations may be required in elderly patients and in patients:

- with impaired liver or kidney function
- over 55 years of age, particularly males and those with chronic lung disease
- with cardiac disease
- with active influenza or other viral disease or after influenza immunization
- with a high carbohydrate, low protein diet
- with hypothyroidism (and when starting acute treatment for hypothyroidism)
- with a sustained high fever

Cardiovascular

Theophylline may cause arrhythmia and/or worsen pre-existing arrhythmia. Any significant change in rate and/or rhythm warrants monitoring and further investigation.

Many patients who require theophylline may exhibit tachycardia due to their underlying disease process so that the cause/effect relationship to elevated serum theophylline concentrations may not be appreciated.

Endocrine and Metabolism

Due to potential increased theophylline clearance, dose increase and monitoring of serum theophylline concentrations may be required in patients with hyperthyroidism (and when starting acute hyperthyroidism treatment) and cystic fibrosis.

Patients who are rapid metabolizers of theophylline, peak to trough fluctuations in theophylline levels may be greater than desirable or result in side-effects at the time of maximum level and/or the recurrence of symptoms towards the end of the 24-hour dose interval when levels are lowest. In such patients, dividing the total daily theophylline dose into two equal doses may be indicated.

Gastrointestinal

Theophylline is known to stimulate gastric acid secretion and may also act as a local G.I. irritant. Therefore, the drug should only be used with caution in patients with a history of peptic ulcer disease.

Neurologic

Theophylline may exacerbate frequency and duration of seizures and therefore caution should be exercised in patients with history of seizures.

Respiratory

Particular care is advised in patients suffering from severe asthma who require acute

theophylline administration. It is recommended that serum theophylline concentrations are monitored in such situations.

7.1 Special Populations

7.1.1 Pregnant Women

Theophylline crosses the placental barrier, where concentrations are similar to plasma levels. Safe use in pregnancy has not been established relative to possible adverse effects on fetal development. THEO ER should not be administered during pregnancy unless considered essential by the physician. Theophylline should be given to pregnant women only when the anticipated benefits outweigh the risk to the child.

7.1.2 Breast-feeding

Theophylline passes freely into breast milk, where concentrations are similar to plasma levels. Theophylline should be given to nursing mothers only when the anticipated benefits outweigh the risk to the child.

7.1.3 Pediatrics

Pediatrics (<12 years of age): THEO ER is not recommended for use in children under 12 years of age.

7.1.4 Geriatrics

Geriatrics (>65 years of age): Dose reduction may be required in elderly patients (see WARNINGS AND PRECAUTIONS, Patients with Special Diseases and Conditions section).

8 ADVERSE REACTIONS

8.1 Adverse Reaction Overview

The most common adverse reactions are gastric irritation, nausea, vomiting, epigastric pain, and tremor. These are usually early signs of toxicity, however with high doses ventricular arrhythmias or seizures may be the first signs to appear.

Adverse reactions classified by body system include:

Gastrointestinal:	Abdominal pain, anorexia, diarrhea, epigastric pain, gastroesophageal reflux, hematemesis, intestinal bleeding, nausea, reactivation of peptic ulcer and vomiting.
Central Nervous System	Convulsions, dizziness, headache, irritability, reflex hyperexcitability, restlessness, twitching and tremors.
Cardiovascular:	Atrial tachycardia, circulatory failure, extrasystoles, flushing, hypotension, palpitations, sinus tachycardia and ventricular arrhythmias.
Skin and Subcutaneous:	Pruritus and rash.
Immune:	Anaphylactic reaction, anaphylactoid reaction and hypersensitivity. Page 10 of 31

Metabolic and Nutritional: Hyperuricemia and hyperglycemia.	

Psychiatric:	Agitation, anxiety, insomnia and sleep disorder.
Renal:	Albuminuria, diuresis, hematuria and urinary retention (see WARNINGS AND PRECAUTIONS, <i>Patients with Special Diseases and Conditions</i>).
Others:	Tachypnea and inappropriate ADH syndrome.

9 DRUG INTERACTIONS

9.4 Drug-Drug Interactions

The drugs listed in this table are based on either drug interaction case reports or studies, or potential interactions due to the expected magnitude and seriousness of the interaction (i.e., those identified as contraindicated).

Proper/Common Name	Effect	Clinical Comment
Acyclovir, allopurinol, carbimazole, cimetidine, diltiazem, disulfiram,	↑ t½, ↓ clearance	It may be necessary to reduce the dosage of theophylline to avoid adverse drug reactions.
fluconazole, interferon, isoniazid, quinolone antibiotics (e.g., ciprofloxacin), macrolide		Monitoring of serum theophylline concentrations may be required.
(e.g., cipronoxacin), macroinde antibiotics (e.g., erythromycin, clarithromycin, troleandomycin), methotrexate, mexiletine, nizatidine, oral contraceptives, propafenone, propanolol, pentoxiphylline, selective serotonin re-uptake inhibitors (e.g., fluvoxamine), terbinafine*, thiabendazole, verapamil		The concomitant use of theophylline and fluvoxamine should usually be avoided.
Alkalinizing agents	↑ t½, ↓ clearance	It may be necessary to reduce the dosage of theophylline to avoid adverse drug reactions.
		Monitoring of serum theophylline concentrations may be required.
Treatments associated with hypothyroidism	↑ t½, ↓ clearance	It may be necessary to reduce the dosage of theophylline to avoid adverse drug reactions.
		Monitoring of serum theophylline concentrations may be required.

Table 2 - Established or Potential Drug-Drug Interactions

Proper/Common Name	Effect	Clinical Comment
Treatments associated with hyperthyroidism	↓ t½, ↑ clearance	It may be necessary to increase the dosage of theophylline to ensure therapeutic effect.
		Monitoring of serum theophylline concentrations may be required.
Influenza vaccine	↑ t ¹ ⁄ ₂ , clearance reported to be decreased or no change	
Aminoglutethimide, barbiturates, carbamazepine, hypericum perforatum (St.	↓ t½, ↑ clearance	It may be necessary to increase the dosage of theophylline to ensure therapeutic effect.
John's Wort), isoproterenol, phenytoin, rifampin, ritonavir, sulfinpyrazone		Monitoring of serum theophylline concentrations may be required.
Tobacco, alcohol	↓ t½, ↑ clearance	
Acidifying agents	\downarrow t ¹ / ₂ , \uparrow clearance	

* Additional information provided in paragraphs below

Effect of Terbinafine on the Pharmacokinetics of Theophylline

Single dose terbinafine did not significantly alter the pharmacokinetics of theophylline in a randomized, open-label, single-dose, three-period crossover study, in healthy male and female adult subjects (n=18) treated orally with 250 mg terbinafine, 375 mg theophylline, and 250 mg terbinafine plus 375 mg theophylline.

Multiple dose terbinafine increased the AUC and half-life of theophylline by 16% and 24%, respectively, and decreased the oral clearance of theophylline by 14%, in a randomized, open-label, two-period crossover study in healthy male and female adult subjects (n=12) treated orally with a single dose of 5 mg/kg theophylline alone (mean 345 mg, range 307 to 397 mg) and 2 hours after the last of 4 daily doses of 250 mg terbinafine.

Effect of Theophylline on the Pharmacokinetics of Terbinafine

Theophylline increased the C_{max} and AUC of terbinafine by 25% each and decreased the oral clearance of terbinafine by 24% in a randomized, open-label, single-dose, three-period crossover study, in healthy male and female adult subjects (n=18) treated orally with 250 mg terbinafine, 375 mg theophylline, and 250 mg terbinafine plus 375 mg theophylline.

Drug	Influence of Theophylline	Clinical Comment
Adenosine receptor agonists	Inhibits the effect of adenosine receptor agonists	Caution with concomitant use
Benzodiazepines	Opposes the sedatory effects	Caution with concomitant use
Digitalis glycosides	↑ cardiac effect	Caution with concomitant use

Table 3 - Concurrent Use of Theophylline Influences the Actions of Certain Drugs

Drug	Influence of Theophylline	Clinical Comment
Halothane	Occurrence of arrhythmias	Caution with concomitant use
Thiazides	↑ diuresis	Caution with concomitant use
Nephrotoxic drugs	↑ nephrotoxicity	Caution with concomitant use
Lithium	↑ ratio of lithium/creatinine clearance, thus a decrease in serum lithium levels	Caution with concomitant use
Lomustine	Results in thrombocytopenia	Caution with concomitant use
Sympathomimetic amines	↑ toxicity, \uparrow CNS stimulation	Caution with concomitant use
Coumarin anticoagulants	 ↓ anticoagulant activity ↑ prothrombin and fibrinogen blood concentrations 	Caution with concomitant use
	\downarrow prothrombin time	
Allopurinol	↓ antihyperuricemic action	Caution with concomitant use
Probenecid and pyrazolone derivatives	↓ uricosuric action	Caution with concomitant use

For COPD patients, the concomitant use of theophylline and roflumilast should usually be avoided.

Care should be taken with concomitant use of β -adrenergic agonists, glucagon and other xanthine drugs, as these will potentiate the effects of theophylline. The incidence of toxic effects may be enhanced by the concomitant use of ephedrine.

Hypokalemia resulting from β 2 agonist therapy, steroids, diuretics and hypoxia may be potentiated by xanthines. Particular care is advised in patients suffering from severe asthma who require hospitalization. It is recommended that serum potassium concentrations are monitored in such situations. Theophylline may decrease steady-state phenytoin levels.

9.5 Drug-Food Interactions

When immediate release theophylline formulations are administered with food, the rate of absorption is reduced but absorption remains complete. Various sustained release formulations, because of differences in their release mechanisms. May be affected in different ways by concomitant food intake.

Studies have shown that theophylline tablets are more completely absorbed when taken with food as opposed to under fasting conditions (see ACTION AND CLINICAL PHARMACOLOGY, Food Effect)

9.7 Drug-Laboratory Test Interactions

When plasma levels are measured by spectrophotometric methods, coffee, tea, cola beverages, chocolate and acetaminophen contribute to falsely high values.

When a high pressure liquid chromatography (HPLC) method is used, plasma theophylline concentrations may be falsely increased by caffeine, some cephalosporins and sulfa medications.

Theophylline may cause elevation of urine catecholamines, plasma uric acid and free fatty acids.

10 ACTION AND CLINICAL PHARMACOLOGY

10.1 Mechanism of Action

Theophylline relaxes bronchial smooth muscle (particularly when the muscles are constricted); produces vasodilation except in cerebral vessels; stimulates the CNS including the respiratory center; stimulates cardiac muscle; produces diuresis and increases gastric acid secretion. In addition to its activity as a bronchodilator, theophylline may also stimulate mucociliary clearance, inhibit anaphylactic mediator release, suppress mediator-induced inflammation and improve contractility of the diaphragm.

THEO ER (theophylline sustained release tablets) tablets are a sustained release formulation of theophylline. The release system consists of a homogeneous matrix of aliphatic alcohol, cellulose, and active drug. The proportion of these components in the formulation has been chosen to provide gradual, measured release of theophylline by diffusion through the tablet matrix and dissolution. The rate of release of active drug is dependent upon the drug's partition coefficients between the components of the tablet matrix and the aqueous phase within the gastrointestinal tract. The controlled release of theophylline from theophylline sustained release tablets has been demonstrated by both dissolution and pharmacokinetic studies.

Theophylline's mechanism of action is not fully known and evidence exists indicating that phosphodiesterase inhibition, prostaglandin inhibition, effects on calcium flux and intracellular calcium distribution, and antagonism of endogenous adenosine may all contribute to its pharmacological effects.

Theophylline is usually well absorbed from the G.I. tract, although there are some differences in the pharmacokinetic behaviour of various sustained release formulations. Theophylline distributes to all body compartments and is approximately 60% protein bound. Elimination is primarily by hepatic biotransformation with approximately 50% excreted as 1,3-dimethyluric acid. Unchanged theophylline, 3-methylxanthine and 1-methyluric acid each account for 10% and 1-methylxanthine is excreted in smaller amounts.

The generally accepted optimal therapeutic serum theophylline concentrations are 5 to 15 mcg/mL (27.5 to 82.5 mcmol/L). Levels above 20 mcg/mL (110 mcmol/L) are usually associated with significant adverse drug reactions. The pharmacokinetics of theophylline are influenced by a number of variables such as age, body weight, diet, concomitant medications, disease state and smoking (see WARNINGS & PRECAUTIONS). Therefore, each patient's optimal therapeutic maintenance dosage should be determined by individual titration.

At steady-state, theophylline tablets tablets taken once-daily produce peak theophylline levels between 8 and 12 hours post-dose, and trough levels almost always occur at the time of dosing.

During once-daily dosing, the mean fluctuation between peak and trough theophylline levels is 130%.

% Fluctuation =
$$\begin{bmatrix} C_{max} - C_{min} \\ C_{min} \end{bmatrix}$$
 x 100

10.2 Pharmacodynamics

The principal pharmacologic actions of theophylline are to stimulate the central nervous system, act on the kidney to produce diuresis, stimulate cardiac muscle and relax smooth muscle, notably the bronchial muscle. The main therapeutic use of theophylline is in the treatment of reversible airway obstruction.

10.3 Pharmacokinetics

Absorption: Theophylline is usually readily absorbed following oral administration. The drug is 60% bound to plasma proteins at the therapeutic plasma concentration range of 5 to 15 mcg/mL (27.5 and 82.5 mcmol/L); it is not likely to be subject to pronounced displacement effect. In the case of sustained-release products, steady-state plasma concentrations are achieved within 3 days in most patients.

Food Effect

Multi-Dose Study

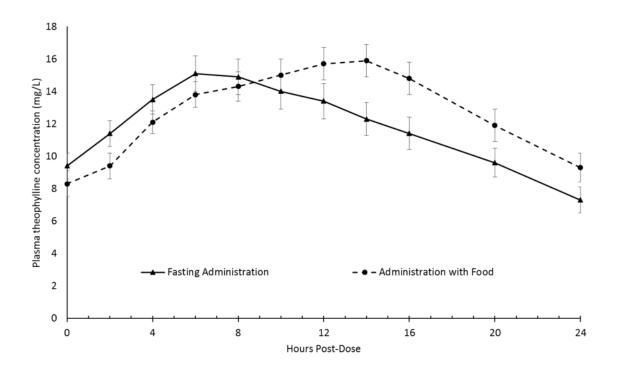
In a four-way crossover trial, the effect of a high-fat, high calorie meal on the bioavailability and pharmacokinetics of theophylline tablets was assessed in 20 adult asthmatics. After a minimum of 5 days continuous dosing (at 1800h), all patients received a theophylline tablets dose under specified fasting conditions and serum theophylline levels were measured every 2 hours for 24 hours. The patient's next theophylline tablets dose was given immediately following ingestion of a standardized high- calorie (2040), high fat (115 g) meal and theophylline levels were again measured over 24 hours. A week later the trial was repeated in the opposite sequence (i.e., dosing with food preceded fasting dosing). The mean \pm SD theophylline tablets dose was 890 \pm 229.2 mg/day.

The pharmacokinetic data are presented in <u>Table 5</u> and <u>Figure 1</u>. Results demonstrated that theophylline tablets is more completely absorbed when taken with food. Therefore, it is recommended at THEO ER be taken within 1 to 2 hours of mealtime.

Table 5 – Summary of Multidose Study

Parameters (Mean ± SD)	Fasted	Fed	p-value
	Theophylline tablets (dose) n=20	Theophylline tablets (dose) n=20	
AUC _{0-t} (mg*hr/L)	284.0 ± 93.2	312.9 ± 85.5	<0.01
C _{max} (mg/L)	16.5 ± 4.5	17.3 ± 4.5	NS
T _{max} (h)	8.5 ± 4.6	11.4 ± 3.6	<0.01
C _{min} (mg/L)	7.0 ± 3.0	8.0 ± 3.1	<0.01

Figure 1 – Mean (SEM) Steady-State Serum Theophylline Levels in 20 Asthmatic Patients Following Administration of theophylline tablets While Fasting and With Food



Single-Dose Study

In a three-way, randomized crossover study, 12 subjects received single doses of: i) three 200 mg plan aminophylline tablets (total theophylline dose 480 mg) under fasting conditions;

- ii) two 400 mg theophylline tablets under fasting conditions;
- iii) two 400 mg theophylline tablets immediately following ingestion of a high-fat breakfast.

All doses were administered in the morning and, following dosing, serum theophylline levels were repeatedly measured up to 72 hours post-dose. The results from the plain aminophylline tablets were used to calculate each subjects theophylline disposition parameters and serve as a bioavailability reference. Marked difference in theophylline tablets pharmacokinetics and bioavailability were observed between food and fasting administration as shown in <u>Table 6</u>.

Parameters (Mean ± SD)	Fasted	Fed	p-value
AUC (mg.hr/L)	100 ± 51	179 ± 67	<0.0001
C _{max} (mg/L)	4.5 ± 0.9	8.6 ±2.7	<0.05
T _{max} (h)	5.5 ± 1.7	12.0 ± 4.0	<0.01
C _{min} (mg/L)	53 ± 23	96 ± 46	<0.05

Table 6 – Summary of Single-Dose Study

Comparison between the Multi-Dose and Single-Dose Studies

The results of the two studies are not consistent in respect of the bioavailability of theophylline tablets when taken in the fasting state. In the multi-dose study, the mean fasting AUC was 91% of the food AUC whereas in the single dose study the fasting AUC was only 56% of the food AUC. The reasons for these differences are not known but may relate to differences in the pre-dosing fasting periods between the two studies. In the single-dose study, subjects fasted overnight for a minimum of 10 hours whereas in the multi-dose study, the patients fasted for six hours, beginning

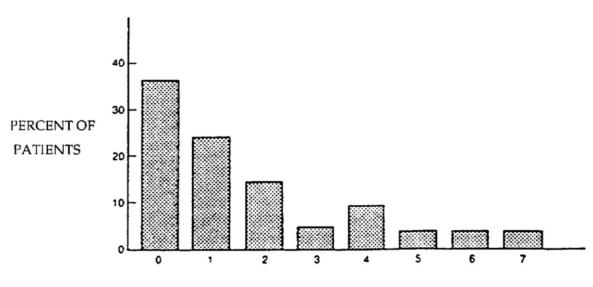
at noon.

Both studies indicate that theophylline tablets is more completely absorbed when taken with food. Therefore, until further information concerning the effects of prolonged fasting on theophylline tablets bioavailability is known, it is recommended that THEO ER be taken within 1-2 hours of mealtime.

Monitoring Serum Theophylline Levels:

When theophylline tablets is taken in the evening with food, the time that peak levels most frequently occur (under steady-state conditions) is 12 hours post-dose. Therefore, under such dosing conditions, 12 hours post-dose is the optimal time to measure the theophylline level in order to estimate the actual peak level. However, for patients whose actual peak level occurs at times other than 12 hours post-dose, the 12-hour level will somewhat underestimate the actual peak.

<u>Figure 2</u> shows the distribution of the difference between the serum theophylline level measured at 12 hours post-dose and the actual peak level observed in a series of 91 steady-state serum theophylline vs. time profiles.





DIFFERENCE (mg/L)

Thus, while 90% of the 12-hour levels were within 4 mg/L of the actual peak level, the possibility that an isolated 12-hour post-dose level may significantly underestimate the patient's actual peak theophylline level should always be considered. When theophylline tablets are taken in the morning, or in the evening under fasting conditions, the time that peak levels most frequently occur is 8 hours post-dose. Trough levels almost always occur at the time of dosing (i.e., 24 hours post-dose).

Distribution: Theophylline is distributed into all body compartments and crosses the placental barrier producing high fetal concentration. It is also excreted in human breast milk.

Volume of distribution (Vd) ranges from 0.3 to 0.7 L per kg (30-70% ideal body weight) and averages 0.45 L per kg among both children and adults. However, the mean Vd from premature neonates, adults with hepatic cirrhosis or uncorrected acidemia, and the elderly is slightly larger since protein

binding is reduced in these patients.

Metabolism: Theophylline is metabolized by the liver to 3-methylxanthine, 1-methyluric acid and 1,3-dimethyluric acid. About 10% of a dose is excreted unchanged in the urine.

The enzymes responsible for theophylline metabolism are unknown but do not include xanthine oxidase.

Elimination: The mean elimination half-life associated with theophylline sustained release tablets is approximately 7 hours. The half-life of theophylline is influenced by a number of known variables. It is prolonged in patients suffering from chronic alcoholism, impaired hepatic or renal function, congestive heart failure, and in patients receiving macrolide antibiotics and cimetidine. Older adults (over age 55) and patients with chronic obstructive pulmonary disease (COPD), with or without cor pulmonale, may also have much slower clearance rates. For such patients, the theophylline half-life may exceed 24 hours. Newborn and neonates have extremely slow clearance rates compared to older infants (over 6 months) and children, and may also have a theophylline half-life of over 24 hours. High fever for prolonged period may also reduce the rate of theophylline elimination.

Administration of influenza vaccine and infection with influenza virus have been associated with the impaired rate of theophylline elimination and consequent increases in serum theophylline levels, sometimes with toxic symptoms.

The half-life of theophylline in smokers (one to two packs/day) averages four to five hours, much shorter than the half-life in non-smokers which averages seven to nine hours. The increase in theophylline clearance caused by smoking is probably the result of induction of drug-metabolizing enzymes that do not readily normalize after cessation of smoking. It appears that between three months and two years may be necessary for normalization of the effect of smoking on theophylline pharmacokinetics.

11 STORAGE, STABILITY AND DISPOSAL

Store tablets at controlled room temperature 15°C to 30°C.

PART II: SCIENTIFIC INFORMATION

13 PHARMACEUTICAL INFORMATION

Drug Substance

Proper name:

Theophylline

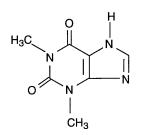
Chemical name:

1,3 Dimethylxanthine

Molecular formula and molecular mass:

180.2 (anhydrous) g/mol 198.2 (monohydrate) g/mol

Structural formula:



Physicochemical properties:

Theophylline is a white, odorless, crystalline powder with a bitter taste. Theophylline is soluble 1:120 in water, 1:80 in alcohol and about 1:200 in chloroform.

14 CLINICAL TRIALS

14.1 Trial Design and Study Demographics

Table 7 - Summary of Patient Demographics for Clinical Trials in Bronchial Asthma

Study #	Trial design	Dosage, route of administration and duration	Study subjects (n)	Mean age (Range)	Sex
Study 1986	Two period crossover comparison of once-daily theophylline and twice- daily theophylline	Mean dose: 783 ± 57 mg/day; Oral; 2 weeks per period	12	42 years (29 – 63)	6 male; 6 female

Study #	Trial design	Dosage, route of administration and duration	Study subjects (n)	Mean age (Range)	Sex
Study 4	Double-blind, two period, crossover comparison of once-daily theophylline and twice-daily theophylline	Mean ± SD dose: 972.7 ± 241.4 mg/day; Oral :7 days per period	22	55.2 years	15 male; 7 female
Study 5	Double-blind, two- phase crossover comparison of morning vs. evening dosing in asthmatic patients receiving theophylline tablets	Mean ± SE dose: 658 ± 28mg/day; Oral ; 5 – 14 days per period	17	36.4 ± 3.3* years	8 male; 9 female

*age range reported as SEM

14.2 Study Results

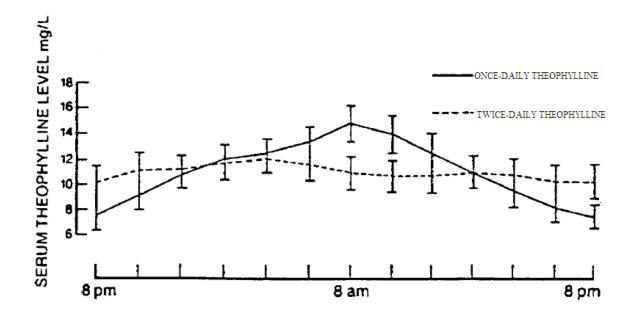
In a randomized, two-phase crossover trial, 12 asthmatic patients received two weeks therapy with once-daily theophylline tablets dosed at 2000h, and a twice- daily reference theophylline (dosed at 0800h and 2000h). Asthma symptoms were recorded twice each day. At the end of each two week treatment, serum theophylline levels were measured every 2 hours over a 24 hour period and spirometry was performed at 2000h, 0600h, and 0800h.

The pharmacokinetic parameters (mean \pm SD) and serum the ophylline vs. time profiles are shown below in Table 8.

	Daily Dose mg	Cmax mg/L	Cmin mg/L	Tmax hours	AUC mg.hr/L
once- daily theophyl line	783 ± 57	15.9 ± 4.5	6.5 ± 3.1	11.3 ± 3.3	271 ± 98
twice daily- heophylli ne	766 ± 115	13.4 ± 4.8	8.7 ± 4.4	6.8 ± 3.8	263 ± 105

Table 8 – Serum Theophylline vs. Time Profiles

Figure 3 – Serum Theophylline Levels from Once-daily theophylline and Twice-daily theophylline (mean ± SE)



In comparing treatments, morning FEV_1 and peak expiratory flow rates were significantly higher during once-daily evening administration of theophylline sustained release tablets than during twice-daily theophylline. There were no statistically significant difference in evening FEV_1 and PEFR values between the two treatments.

Asthma symptom scores were significantly lower during THEO ER as shown in Table 9.

theophylline				
Symptom	Once-Daily theophylline	Twice-Daily theophylline	p Value (between	

Table 9 - Mean + SEM Symptom Scores During Once-Daily theophylling and Twice-Daily

Cympioni	theophylline Treatment	theophylline Treatment	(between treatments)
<u>Dyspnea</u>			
Daytime	0.77 ± 0.2	1.22 ± 0.3	0.045
Nighttime	0.63 ± 0.2	1.14 ± 0.3	0.003
Wheeze			
Daytime	0.63 ± 0.2	1.00 ± 0.3	0.036
Nighttime	0.62 ± 0.2	0.98 ± 0.3	0.002
Cough			
Daytime	0.29 ± 0.2	0.52 ± 0.2	0.033
Nighttime	0.31 ± 0.2	0.53 ± 0.2	NS

The investigators concluded that once-daily theophylline resulted in better control of nighttime symptoms without an increase in daytime symptoms or significant side effects and that optimal timing of theophylline dosing is an important consideration in the management of asthma.

Clinical Comparison to Twice-Daily Theophylline

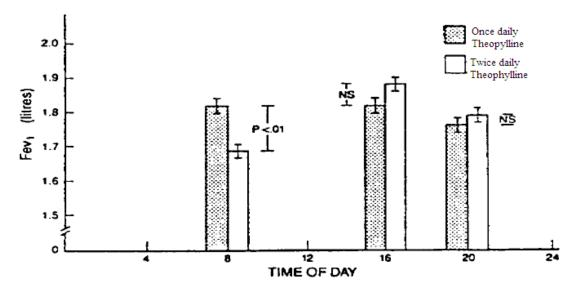
Γ

In a separate double-blind, two-phase, crossover trial, 22 adult asthmatics received 7 days therapy with once-daily theophylline (dosing was at 2000h) and twice-daily theophylline (dosing was at 0800h and 2000h). For each patient the total daily theophylline dose was the same during both treatments. Asthma symptoms, drug side effects and PEFR were recorded at 0800h,

1600h, and 2000h each day. On the last 3 days of each treatment, serum theophylline and spirometry were measured at 0800h, 1600h, and 2000h. once-daily theophylline produced greater "peak" and lower "trough" theophylline levels than did twice-daily theophylline, although both drugs maintained levels within an acceptable therapeutic range.

In contrast to the theophylline level results, once-daily theophylline was associated with less fluctuation in pulmonary function throughout the day (see <u>Figure 4</u> below), and significantly lower symptom scores for wheeze. Both drugs were well tolerated and only minimal side effects were reported during the trial. The investigator concluded that once-daily theophylline produced greater stabilization of the asthmatic patients' airway function than the twice-daily formulation.

Figure 4 - Mean ± SEM FEV1 Over Three Consecutive Days in 22 Adult Asthmatics During Once-Daily theophylline and Twice-Daily theophylline



Effect of Morning vs. Evening Dosing on theophylline Bioavailability and Clinical Efficacy A double-blind, two-phase crossover trial compared the pharmacokinetics and clinical efficacy of morning vs. evening dosing with once-daily theophylline in 17 asthmatic patients. After a prestudy titration phase, patients were randomly allocated to receive active theophylline at either 0800h or 2200h, with an identical placebo taken at the opposite dosing time. Symptoms and side effects were recorded in a daily diary and, after a minimum of 5 days dosing, blood samples for theophylline analyses were obtained every 2 hours for 40 consecutive hours. During the 40-hour period, spirometry was performed at 0800h, 1400h, 2200h, and 0400h of the subsequent day. Patients then crossed-over to the opposite dosing time and repeated the protocol.

There were no statistically significant differences in any of the pharmacologic parameters between morning and evening dosing.

Figure 5 - Mean ± SEM Steady-State Serum Theophylline Profiles after Once-Daily theophylline

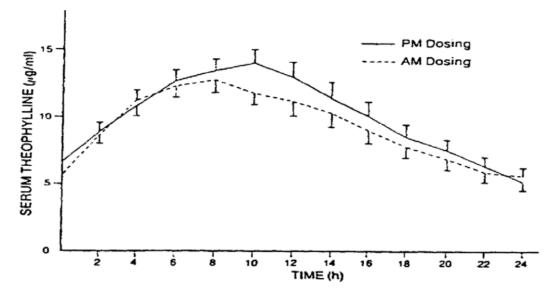


 Table 10 - Mean ± SEM Pharmaceuticals Parameters During Morning and Evening Dosing with Once-Daily theophylline

	Morning Dosing	Evening Dosing
Cmax (mg/L)	14.5 ± 1.0	16.3 ± 1.1
Cmin	5.5 ± 0.7	5.0 ± 0.6
Tmax	8.1 ± 0.9	10.1 ± 1.0
AUC	235.5 ± 18.7	256.0 ± 19.6

Evening dosing, but not morning dosing, resulted in a significant attenuation of the early morning dip in pulmonary function. FEV₁ (expressed as percent of daily best) demonstrated that significantly better spirometric responses occurred at 0400h and 0800h during evening dosing. Also, the early morning symptoms of wheezing, chest tightness and shortness of breath were significantly lower during evening dosing. The spirometric and symptomatic benefits of evening dosing were clearly perceived by the patients, and all of the patients who continued theophylline post-study selected evening dosing.

14.3 Comparative Bioavailability Studies

Comparative Bioavailability Studies

A randomized, multiple-dose, two-way crossover comparative bioavailability study of THEO ER 600 mg tablets (AA Pharma Inc.) and Uniphyl[®] 600 mg tablets (Purdue Pharma, Canada), administered as 1 x 600 mg tablets once every 24 hours for 7 days, was conducted in healthy, adult, male subjects under fasting conditions. Comparative bioavailability data from 26 subjects that were included in the statistical analysis are presented in the following table:

SUMMARY TABLE OF THE COMPARATIVE BIOAVAILABILITY DATA

	Theophylline				
	(7 x 600 mg)				
		Geometric Mea	n		
	Arithmetic Mean (CV%)				
Parameter	Test ¹	Reference ²	% Ratio of Geometric Means	95% Confidence Interval	
AUC _{tau,ss} (mcg·h/mL)	141.67 145.86 (23.50)	134.33 137.98 (25.84)	105.5	96.1 – 115.7	

Theophylline (7 x 600 mg) Geometric Mean Arithmetic Mean (CV%)				
Parameter	Test ¹	Reference ²	% Ratio of Geometric Means	95% Confidence Interval
C _{max,ss} (mcg/mL)	8.30 8.52 (21.69)	8.38 8.59 (23.98)	99.0	90.2 – 108.6
C _{min,ss} (mcg/mL)	3.02 3.40 (45.63)	2.72 2.88 (35.45)	110.9	93.2 – 132.0
T _{max³} (h)	6.23 (40.43)	6.81 (62.60)		
FL ³ (%)	88.00 (30.44)	101.17 (17.34)		

¹ THEO ER (theophylline sustained release) tablets, 600 mg (Apotex Inc.)

² Uniphyl[®] (theophylline sustained release) tablets, 600 mg (Purdue Pharma, Canada)

³ Expressed as the arithmetic mean (CV%) only

A randomized, two-way, single-dose, crossover comparative bioavailability study of THEO ER 600 mg tablets (AA Pharma Inc.) with Uniphyl[®] 600 mg tablets (Purdue Pharma, Canada) was conducted in healthy, adult, male subjects under fasting conditions. Comparative bioavailability data from 29 subjects that were included in the statistical analysis are presented in the following table:

SUMMARY TABLE OF THE COMPARATIVE BIOAVAILABILITY DATA

50					
Theophylline					
(1 x 600 mg)					
		Geometric Mea	in		
		Arithmetic Mean (C	CV%)		
Parameter	Test ¹	Reference ²	% Ratio of Geometric Means	95% Confidence Interval	
AUC⊤ (mcg⋅h/mL)	133.78 141.20 (32.92)	131.34 139.76 (36.80)	101.9	88.2 – 117.6	
AUC⊧ (mcg⋅h/mL)	138.62 145.87 (32.04)	136.68 144.96 (35.91)	101.4	88.4 – 116.7	
C _{max} (mcg/mL)	6.58 6.70 (18.91)	6.63 6.84 (25.26)	99.3	90.7 – 108.8	
T _{max} ³ (h)	9.86 (60.76)	7.21 (60.18)			
T _{1/2} ³ (h)	6.94 (19.11)	7.83 (23.98)			

¹ THEO ER (theophylline sustained release) tablets, 600 mg (Apotex Inc.)

² Uniphyl[®] (theophylline sustained release) tablets, 600 mg (Purdue Pharma, Canada)

³ Expressed as the arithmetic mean (CV%) only

A randomized, two-way, single-dose, crossover comparative bioavailability study of THEO ER 600 mg tablets (AA Pharma Inc.) with Uniphyl[®] 600 mg tablets (Purdue Pharma, Canada) was conducted in healthy, adult, male subjects under high-fat, high-calorie fed conditions. Comparative bioavailability data from 30 subjects that were included in the statistical analysis are presented in the following table:

SUMMARY TABLE OF THE COMPARATIVE BIOAVAILABILITY DATA

Theophylline (1 x 600 mg) Geometric Mean Arithmetic Mean (CV%)

Parameter	Test ¹	Reference ²	% Ratio of Geometric Means	95% Confidence Interval
AUC⊤ (mcg⋅h/mL)	168.04 177.65 (33.00)	171.49 179.99 (32.30)	98.0	86.2 – 111.4
AUC _I (mcg·h/mL)	172.18 181.82 (32.63)	175.95 184.39 (31.79)	97.9	86.2 – 111.1
C _{max} (mcg/mL)	8.31 8.62 (27.47)	8.49 8.70 (23.95)	97.8	86.9 – 110.2
T _{max} ³ (h)	11.70 (47.62)	10.80 (44.07)		
T _{1/2} ³ (h)	7.10 (28.62)	7.48 (27.89)		

¹ THEO ER (theophylline sustained release) tablets, 600 mg (Apotex Inc.)

² Uniphyl[®] (theophylline sustained release) tablets, 600 mg (Purdue Pharma, Canada)

³ Expressed as the arithmetic mean (CV%) only

16 NON-CLINICAL TOXICOLOGY

Carcinogenicity

No evidence of carcinogenicity was observed in 2-year oral gavage studies carried out in mice (oral doses of 7.5 - 150 mg/kg) and rats (oral doses of 7.5 - 75 mg/kg). Therefore, it is unlikely that theophylline poses a carcinogenic risk in humans.

Genotoxicity

Theophylline has been studied using the bacterial Ames test and with *in vivo* and *in vitro* cytogenetic tests. Theophylline showed limited evidence of mutagenicity in these tests. Mammalian cells *in vitro* and *in vivo* showed increased sister chromatid exchanges, but negative results were observed in all other assays.

Reproductive and Developmental Toxicity

In 13-week oral gavage studies conducted with 37.5, 75, and 150 mg/kg/day theophylline administered to mice and rats, significant effects on body and testicular weights were observed. Male mouse terminal body and testicular weights were reduced, and male rats had reduced testicular weights. Parallel studies in mice and rats with 0.1, 0.2 and 0.4% theophylline administered in the feed produced reduced body weights in male and female mice, but not rats. In rats, the average cauda epididymis weight was reduced at the high dose compared to a control group, and there was an increase in abnormal sperm.

In 14-week continuous breeding assays in mice using 125, 265, and 530 mg/kg/day (0.075, 0.15, and 0.30%) theophylline administered in the feed, negative effects on reproduction were observed. These included a dose-dependent decrease in the number of live pups produced per litter, a decrease in the number of litters produced per pair and a decrease in the live pup weight (high dose), a decrease in the percentage of pups born alive (mid and high doses), and an increase in the number of days needed to produce each litter (high dose).

The observed changes in fertility indicated the likelihood of embryotoxicity. Other studies have indicated that high dose theophylline can also have teratogenic effects. In mice, theophylline administered intraperitoneally during gestation produced cleft palate, aberrant digit formation, micrognathia, and micromelia in the offspring. Therefore theophylline should be considered to have the potential for developmental toxicity in humans.

17 PRODUCT MONOGRAPHS

 Product Monograph - UNIPHYL[®], Theophylline Sustained Release Tablets, 400 mg and 600 mg, Elvium Life Sciences, Submission control number 241455, Date of Revision: September 30, 2020

READ THIS FOR SAFE AND EFFECTIVE USE OF YOUR MEDICINE PATIENT MEDICATION INFORMATION

PrTHEO ER Theophylline Sustained-Release Tablets

Read this carefully before you start taking THEO ER and each time you get a refill. This leaflet is a summary and will not tell you everything about this drug. Talk to your healthcare professional about your medical condition and treatment and ask if there is any new information about THEO ER.

What is THEO ER used for?

THEO ER is used in adults and children 12 years of age and older for the treatment of breathing problems such as asthma, emphysema, chronic bronchitis and other problems that cause spasms in the airways.

How does THEO ER work?

THEO ER contains the medicine theophylline. Theophylline opens the airways in your lungs so that you may breathe more easily

What are the ingredients in THEO ER?

Medicinal ingredient: theophylline Non-medicinal ingredients: Colloidal silicon dioxide, hydroxypropyl methylcellulose and magnesium stearate.

THEO ER comes in the following dosage forms:

Tablets: 400 mg and 600 mg

Do not use THEO ER if you:

- are allergic (hypersensitive) to theophylline, xanthines derivatives, the excipients used in these medicines or any non-medicinal ingredient found in THEO ER
- have heart disease
- have ulcers in your stomach or small intestine (peptic ulcers)
- are giving this medicine to your child and they are also taking ephedrine

To help avoid side effects and ensure proper use, talk to your healthcare professional before you take THEO ER. Talk about any health conditions or problems you may have, including if you:

- start or stop smoking
- have liver or kidney problems
- are over 55 years of age, particularly male, and with chronic lung disease
- have heart problems
- have high blood pressure
- have low levels of oxygen in your blood (hypoxemia)
- have the flu (influenza) or another virus or have recently had a flu shot
- eat a high carbohydrate, low protein diet
- have thyroid problems
- suffered from seizures (fits or convulsions)

- have a continuous high fever
- have cystic fibrosis
- were born with a condition called porphyria that affects your blood cells
- have prostate problems or trouble passing urine
- have a history of ulcers in your stomach or small intestine (peptic ulcers)
- are pregnant or thinking of becoming pregnant. THEO ER should not be used during pregnancy.
- are breastfeeding or thinking of breastfeeding. THEO ER passes into breastmilk.
- are 65 years of age or older

Other warnings you should know about:

THEO ER is not to be used in an emergency where rapid relief of breathing problems (bronchospasm) is required.

THEO ER is not recommended for use in children under 12 years of age.

Tell your healthcare professional about all the medicines you take, including any drugs, vitamins, minerals, natural supplements or alternative medicines.

The following may interact with THEO ER :

- alcohol
- antibiotics, medicines used to treat bacterial infections
- · medicines used to treat viral infections, such as acyclovir
- medicines used to treat fungal infections such as fluconazole, terbinafine
- oral birth control ("The Pill")
- aminoglutethimide, medicines used to treat conditions where the body makes too much of a certain hormone, for example in Cushing's Syndrome and breast cancer
- medicines used to treat breathing problems, such as adenosine receptor antagonists, ephedrine, xanthines
- glucagon, used to treat low blood sugar
- medicines used during surgery such as halothane
- medicines used to treat cancer such as interferons, lomustine, methotrexate
- lithium, used to treat mental health problems
- if you have had or you are going to have the flu shot
- medicines for alcoholism, asthma, epilepsy, gout, heart problems, insomnia (sleeping problems), stomach ulcers, thyroid problems, tuberculosis
- medicines used to thin the blood and prevent blood clots
- St. John's Wort (Hypericum perforatum), a herbal medicine used to treat depression
- thiabendazole, a medicine used for killing worms, for example threadworm and roundworm
- medicines used to treat depression called selective serotonin re-uptake inhibitors (SSRIs), such as fluvoxamine
- ritonavir, a medicine used to treat HIV infection
- roflumilast, a medicine used to treat the breathing problem called COPD. This medicine should not be taken with THEO ER.

How to take THEO ER:

- Take THEO ER exactly as directed by your healthcare professional. Do NOT change your dose without speaking to your healthcare professional.
- Take THEO ER with, or shortly after, your evening meal.
- Swallow your THEO ER tablets with a full glass of water while standing or sitting upright to make

sure they reach your stomach quickly.

- Do NOT break, crush, chew or dissolve the tablets. The tablets can be split in half only if you have been told to do so by your healthcare professional.
- Your healthcare professional will do blood tests to make sure you are taking the dose that is
 right for you.

Usual dose:

The usual starting dose for adults, not already taking another medicine that contains theophylline, is 400 – 600 mg once a day.

For children 12 and older, and patients who are currently taking another medicine that contains theophylline, your dose will be decided by your healthcare professional.

Overdose:

Overdose of THEO ER may cause serious side effects such as fast or irregular heartbeat, seizures shock and even death. These may occur without warning and may not be preceded by less severe side effects such as nausea or restlessness.

If you think you, or a person you are caring for, have taken too much THEO ER, contact a healthcare professional, hospital emergency department, or regional poison control centre immediately, even if there are no symptoms.

Missed Dose:

Missed doses can cause your symptoms of asthma or bronchitis to reappear If this happens, contact your healthcare professional. If your symptoms become more severe and you have been taking your medication regularly, you should also contact your healthcare professional

If you have missed a dose, and less than 6 hours have passed since, the missed dose take your regular dose immediately. If between 6 and 18 hours have passed, take ½ your regular dose immediately then go back to taking your full regular dose at your next scheduled dosing time. If more than 18 hours have since your missed dose, wait for your next scheduled dosing time and then go back to your regular dosage schedule.

What are possible side effects from using THEO ER?

These are not all the possible side effects you may feel when taking THEO ER. If you experience any side effects not listed here, contact your healthcare professional.

Side effects may include:

- stomach pain, upset stomach
- nausea
- vomiting
- · loss of appetite
- headache
- dizziness
- trouble sleeping
- feeling restless, irritable or shaky
- rash, itching

Taking more THEO ER than you need can lead to side effects such as headache, restlessness, nausea or vomiting. If these side effects occur at any time while you are taking THEO ER, you should contact your healthcare professional before taking any additional doses.

During a fever or viral infection (e.g. the flu), your dose of THEO ER may need to be adjusted. If you develop side effects during such an infection, do not take your next dose of THEO ER and call your healthcare professional.

Serious side effects and what to do about them				
	Talk to your healt	Stop taking drug		
Symptom / effect	Only if severe	In all cases	and get immediate medical help	
UNCOMMON Severe Allergic Reaction: rash, hives, swelling of the face, lips, tongue or throat, difficulty swallowing or breathing			\checkmark	
Tremors: involuntary shaking of the body or arms and legs		\checkmark		
Heart Problems: fast, strong or irregular heartbeat, feeling like your heart is skipping a beat (palpitations)		\checkmark		
Seizures: fits or convulsions			\checkmark	
Trouble passing urine		\checkmark		

If you have a troublesome symptom or side effect that is not listed here or becomes bad enough to interfere with your daily activities, talk to your healthcare professional.

Reporting Side Effects

You can report any suspected side effects associated with the use of health products to Health Canada by:

- Visiting the Web page on Adverse Reaction Reporting (<u>https://www.canada.ca/en/health-canada/services/drugs-health-products/medeffect-canada/adverse-reaction-reporting.html</u>) for information on how to report online, by mail or by fax; or
- Calling toll-free at 1-866-234-2345.

NOTE: Contact your health professional if you need information about how to manage your side effects. The Canada Vigilance Program does not provide medical advice.

Storage:

Store tablets at controlled room temperature 15°C to 30°C.

Keep out of reach and sight of children.

If you want more information about THEO ER:

- Talk to your healthcare professional
- Find the full product monograph that is prepared for healthcare professionals and includes this Patient Medication Information by visiting the Health Canada website (<u>https://health-products.canada.ca/dpd-bdpp/index-eng.jsp</u>). Find the Patient Medication Information on the

manufacturer's website (<u>https://www.aapharma.ca/en/</u>), or by calling 1-877-998-9097. This leaflet was prepared by AA Pharma Inc., Vaughan, Ontario, L4K 4N7 Last Revised: September 28, 2021